MONDOLUX


&

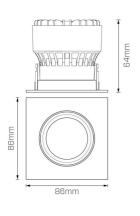
CE

DOWNLIGHT

RoHS

Stirling 90





Product Code MD06

Technical Description

Gimble happy

- Also comes in Φ70mm cut-out version

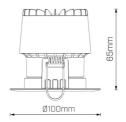
- Also comes in 0 / Umm cur-out version
 Comes with IP40 protection
 Phase-cut and DALI dimmable options available
 Great adjustability with maximum tilt angle up to 22°
 If you require a customised version of this product, please contact us

Electrical Specifications

System Power	9.5W, 13.5W
Control Type	Non-Dimmable, Phase-Cut Dimmable, DALI Dimmable
System Efficacy (max.)	79lm/W
Photometric Info	
Luminaire Lumens	750lm, 950lm
CRI	CRI90
ССТ	2700K, 3000K, 4000K
Beam Angle	24°, 35°, 60°

Physical Characteristics

Installation Method	Adjustable Recessed
Trim Finish	White, Black
Custom Dimming Type	Available on request
IP Rating / IK Rating	IP40





105

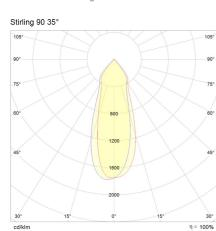
90

75

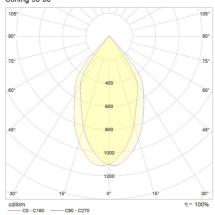
30°

4 70mm

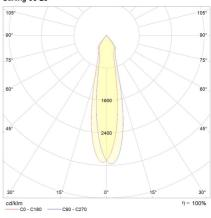
Polar Distribution Diagrams



Stirling 90 60°



Stirling 90 23°



- C90 - C270

cd/klm _____ C0 - C180